

#### ASSEMBLY INSTRUCTIONS

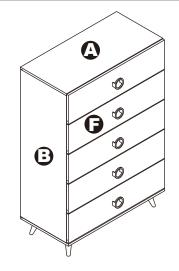
97370/97372/97374



# 5-DRAWERS CHEST

#### 5-DRAWERS CHEST

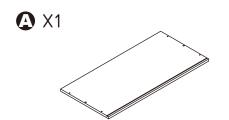
#### 97370/97372/97374



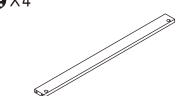
#### DIMENSIONS -

Width - 31.5" Depth - 16.69" Height - 47.32"

#### PARTS LIST







**1** X5



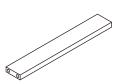




**3**X5



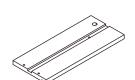
**①** X5



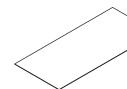
**⊙** X1



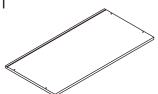
**@**X5



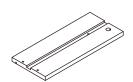
**(3** X5



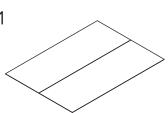
X1



**⚠** X5



X1



#### HARDWARE LIST









































**14** X6







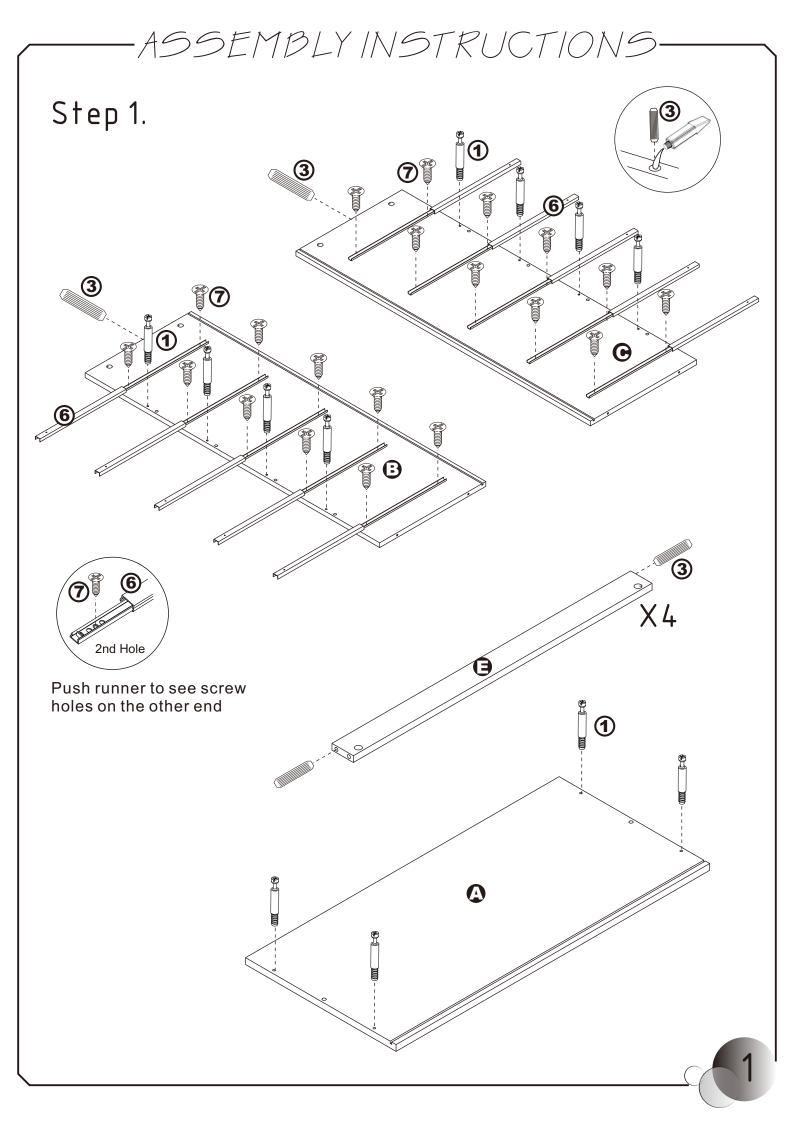








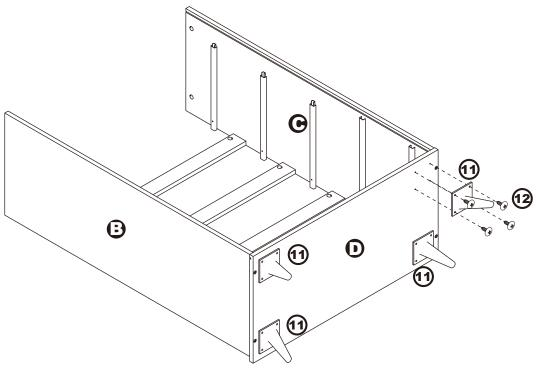
**12** X16

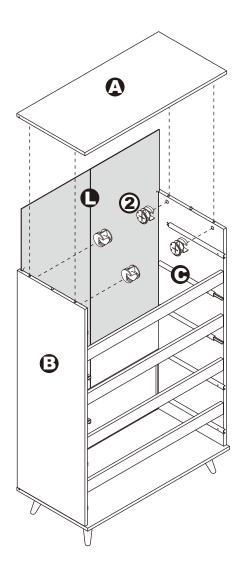


## ASSEMBLY INSTRUCTIONS Step 2. 2 3 Insert in as arrow direction to specify 0 3

#### ASSEMBLY INSTRUCTIONS

Step 3.



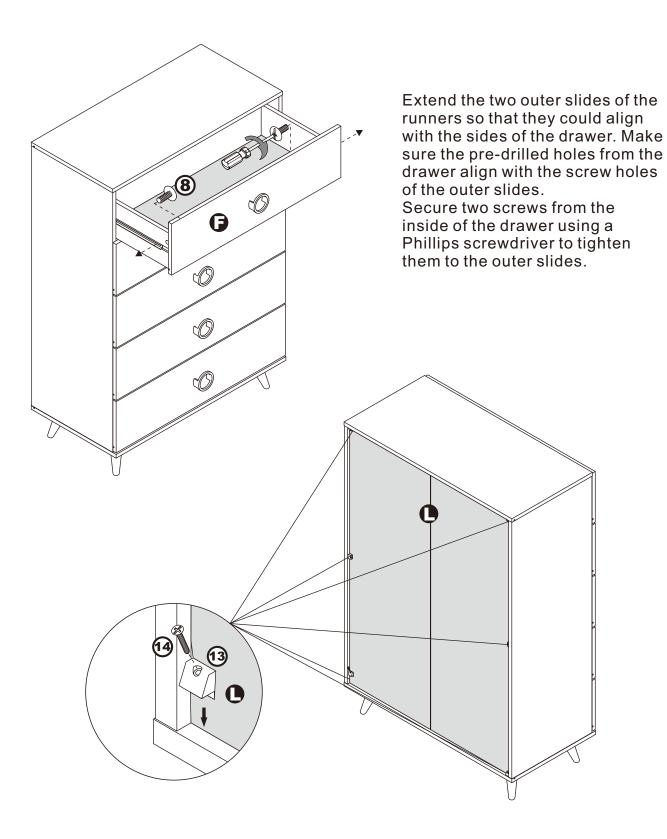






### ASSEMBLY INSTRUCTIONS Step 4. 3 1 X5 X5 • 9 X5 X5 X5 **G** 0 X5 **6**

#### Step 5.



#### **ASSEMBLY IS COMPLETED**

Make sure the product is rested on a flat surface and does not feel loose or wobbly. If it does, double check that the bolts/screws are secured and properly tightened.