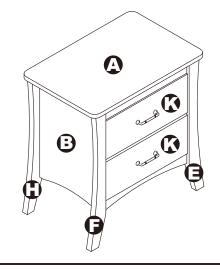


ASSEMBLY INSTRUCTIONS

NIGHT STAND

NIGHT STAND

97264



-DIMENSIONS -

Width - 23.62" Depth - 15.75" Height - 25.12"

PARTS LIST





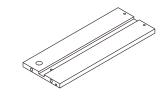


X2











(3X1

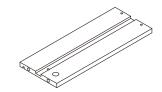


(€) X2







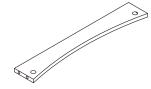


© X1

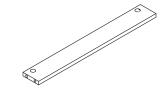


① X2





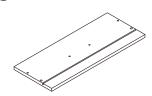


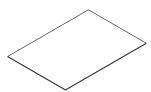




(* X2

X2





HARDWARE LIST























7 X4











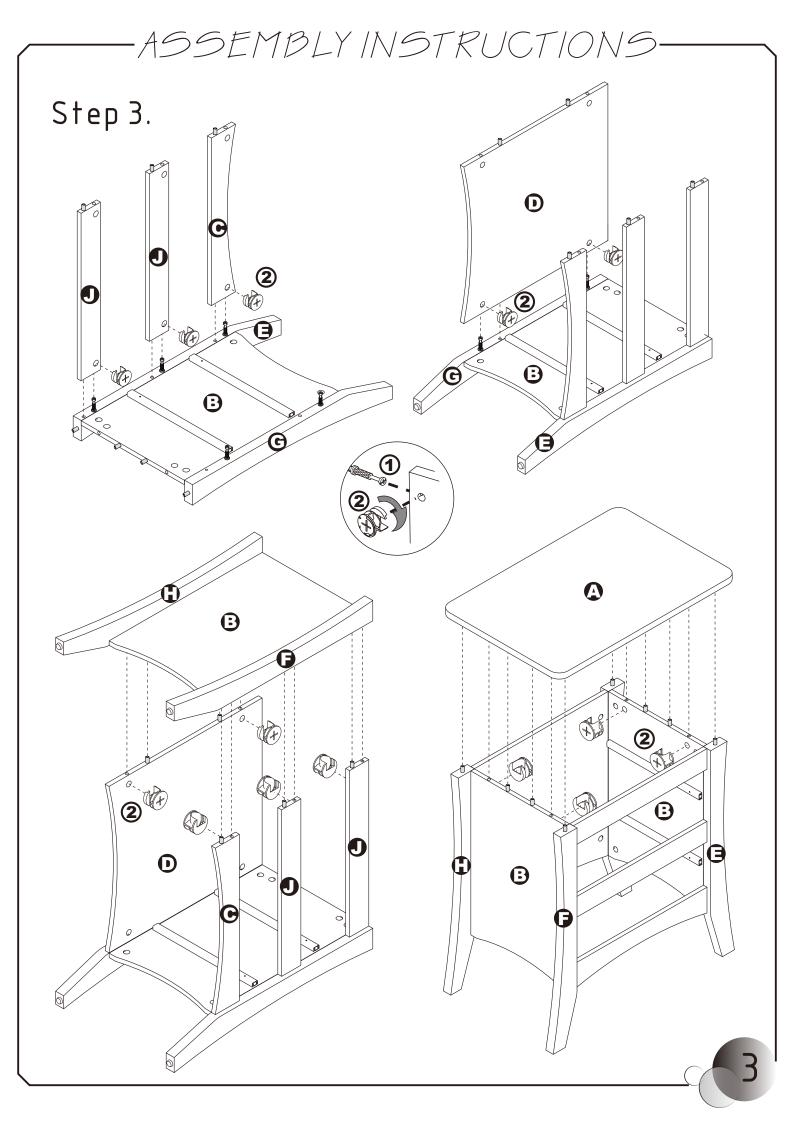






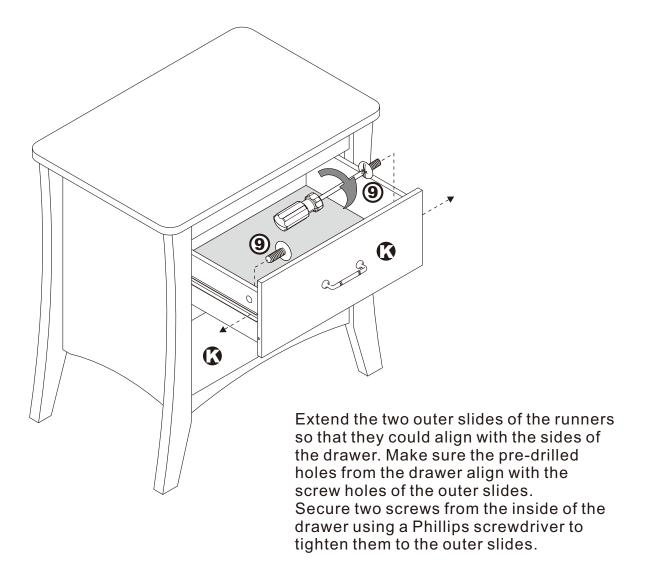
ASSEMBLY INSTRUCTIONS Step 1. 8 3 3 **8** Push runner to see screw holes on the other end 2nd Hole 1

ASSEMBLY INSTRUCTIONS Step 2. 3 2



ASSEMBLY INSTRUCTIONS Step 4. 1 1 X2 X2 0 0 0 0 . 🗘 STATISTIC . 6 **(3)** X2

Step 5.



ASSEMBLY IS COMPLETED

Make sure the product is rested on a flat surface and does not feel loose or wobbly. If it does, double check that the bolts/screws are secured and properly tightened.