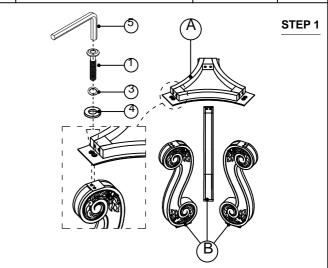
ASSEMBLY INSTRUCTION MODEL: #61290 DINING TABLE

Thank you for purchasing this quality product. Be sure to check all packing material carefully for small parts which may have come loose inside the carton during shipment. Separate, identify and count all parts and metal hardware. Compare with parts list to be sure all parts are present. If any part(s) are missing or damaged, please contact your local furniture dealer. For efficient and speedy service, please indicate the model number and code letter of part(s) needed.

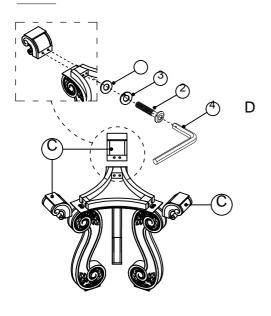
*** Do not fully tighten screws until fully assembled ***

PARTS LIST				
NO	DESCRIPTION	SKETCH	QTY	
A	BOTTOM FRAME		2PCS	
В	PEDESTAL		6PCS	
C	BUN FOOL		6PCS	
D	MOUNTING PANEL		2PCS	
E	TABLE TOP		1PC	
F	TABLE LEAF		1PC	

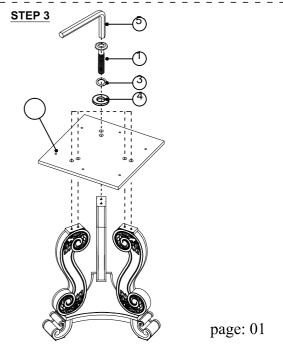
HARDWARE LIST				
NO	DESCRIPTION	SKETCH	QTY	
1	ALLEN BOLT (Ø5/16*50MM)		36 PCS	
2	ALLEN BOLT (Ø5/16*70MM)		12 PCS	
3	LOCK WASHER (Ø5/16*2MM)	O	48 PCS	
4	FLAT WASHER (Ø5/16*2MM)	0	48 PCS	
5	ALLEN KEY (M4)		1 Pc	



STEP 2



Made in Vietnam

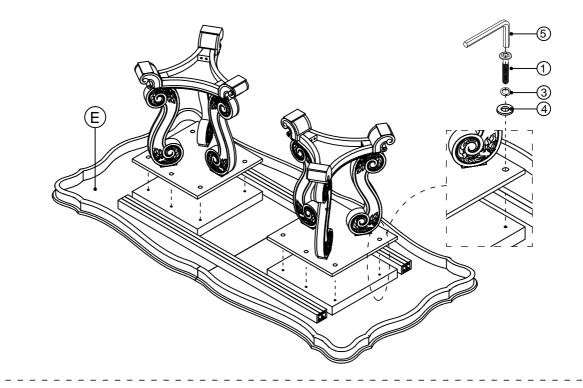


ASSEMBLY INSTRUCTION MODEL: #61290/ 91 DINING TABLE

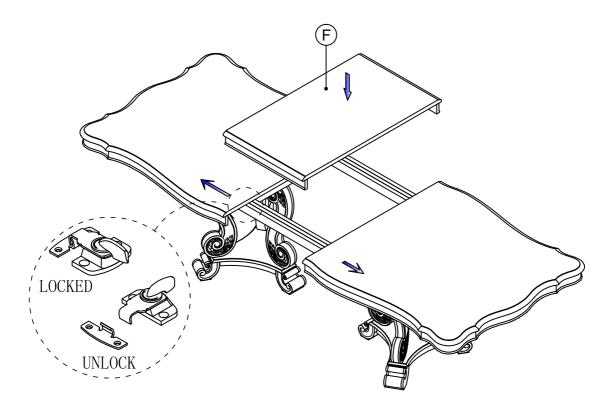
Thank you for purchasing this quality product. Be sure to check all packing material carefully for small parts which may have come loose inside the carton during shipment. Separate, identify and count all parts and metal hardware. Compare with parts list to be sure all parts are present. If any part(s) are missing or damaged, please contact your local furniture dealer. For efficient and speedy service, please indicate the model number and code letter of part(s) needed.

*** Do not fully tighten screws until fully assembled ***

STEP 4



STEP 5



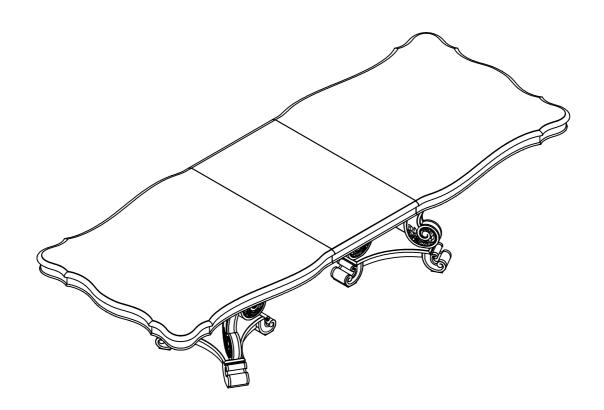
Made in Vietnam page: 02

ASSEMBLY INSTRUCTION MODEL: #61290/ 91 DINING TABLE

Thank you for purchasing this quality product. Be sure to check all packing material carefully for small parts which may have come loose inside the carton during shipment. Separate, identify and count all parts and metal hardware. Compare with parts list to be sure all parts are present. If any part(s) are missing or damaged, please contact your local furniture dealer. For efficient and speedy service, please indicate the model number and code letter of part(s) needed.

*** Do not fully tighten screws until fully assembled ***

STEP 6



COMPLETED

Made in Vietnam page: 03