ASSEMBLY INSTRUCTIONS FOR ACME FURNITURE MODEL #30820T #30875F

Thank you for purchasing the quality product. Be sure to check all packing material carefully for small parts which may have come loose inside the carton during shipment. Separate, identify and count all parts and metal hardware. Compare with all parts list to be sure all parts are present. If any part (s) are missing or damaged, please contact your local furniture dealer. For efficient and speedy service, please indicate the model number and code letter of part (s) needed.

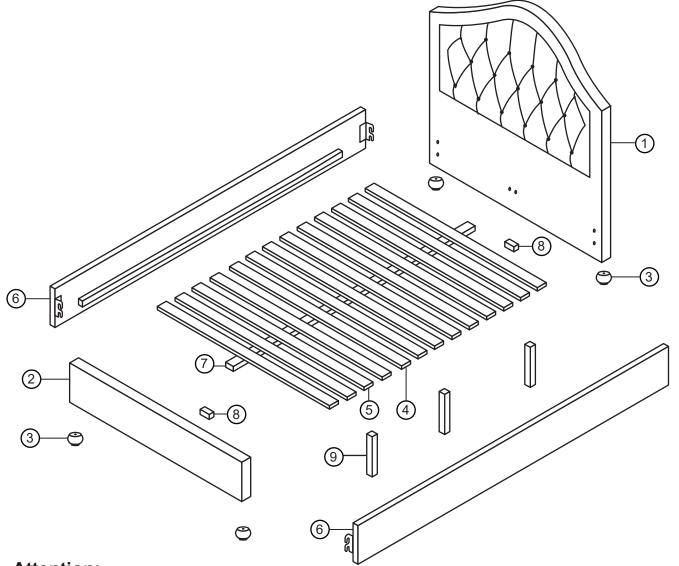
Do not fully tighten bolts and screws until fully assembled

PART LIST:

ВОХ#	PART#	DESCRIPTION	QTY
1	1	Headboard	1
	2	Footboard	1
2	3	Bed Leg	4
	4	Slat with 2 Holes	10
	5	Slat with 3 Holes	3
	6	Side Rail	2
	7	Center Rail	1
	8	Center Rail Support	2
	9	Leg Support	3

HARDWARE LIST:

NO	DESCRIPTION		QTY
Α	Allen Key M4 With Ball		1
В	JCBC Bolt M6 x 30mm		8
С	JCBC Bolt M6 x 45mm		8
D	JCBC Bolt M6 x 60mm		3
Е	CSK Screw M4 x 32mm		28
F	Spring Washer M6 x 13 x 1.0	@	8
G	Flat Washer Medium M7 x 19 x 2.0		8
Н	Adjuster		3

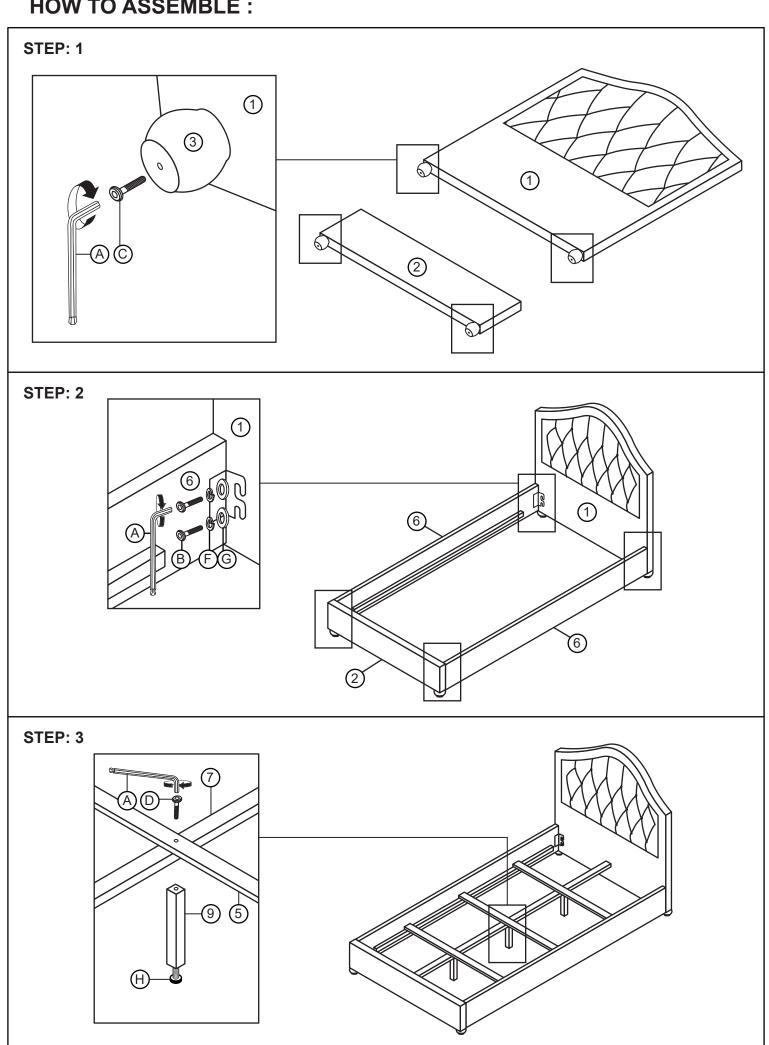


Attention:

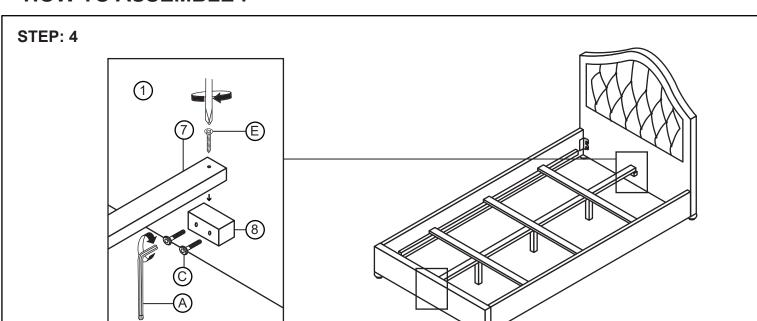
Revised Date 1: 09 / 10 / 2019 Revised Date 2: 05 / 12 / 2019

^{***} Some number parts listed on the instruction sheet may not be in parts bag as they may already be assembled. Carefully check parts and packing materials prior to ordering replacements.

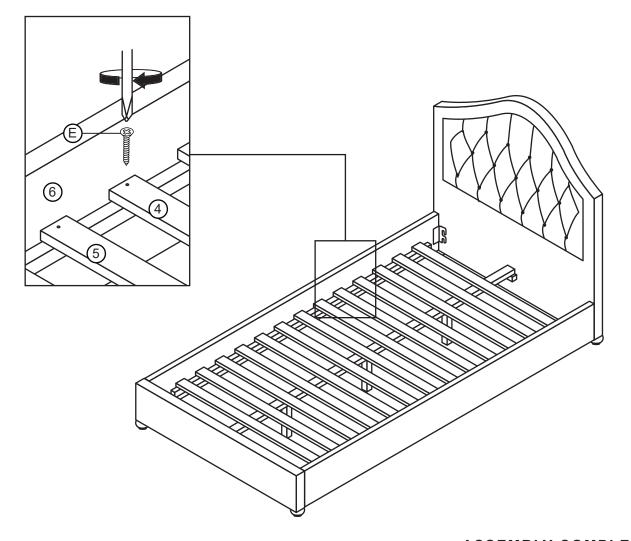
HOW TO ASSEMBLE:



HOW TO ASSEMBLE:



STEP: 5



ASSEMBLY COMPLETE



