# ASSEMBLY INSTRUCTION FOR ACME FURNITURE MODEL # 27680Q

Thank you for purchasing the quality product.Be sure to check all packing material carefully for small parts which may have come loose inside the carton during shipment.Separate,indentify and count all parts and metal hardware. Compare with all parts list to be sure all parts are present.If any part(s) are missing or damaged, please contact your local furniture dealer. For efficient and speedy service,please indicate the model number and code letter of parts(s) needed.

\*\*\*Do not fully tighten screws until fully assembled\*\*\*

COMPONENT PARTS				
DESCRIPTION	PART NAME		Q'TY (PCS)	
1	HEADBOARD		1	
2	FOOTBOARD		1	
3	HEADBOARD LEG		2	
4	BED SLAT		4	
5	BED SLAT SUPPORT		4	
6	SIDE RAIL LEFT	Left Sticker	2	
7	SIDE RAIL RIGHT	Right Sticker	2	
8	BED SIDE RAIL LEG		2	

## HARDWARE REQUIRED(BOX OF HEADBOARD)



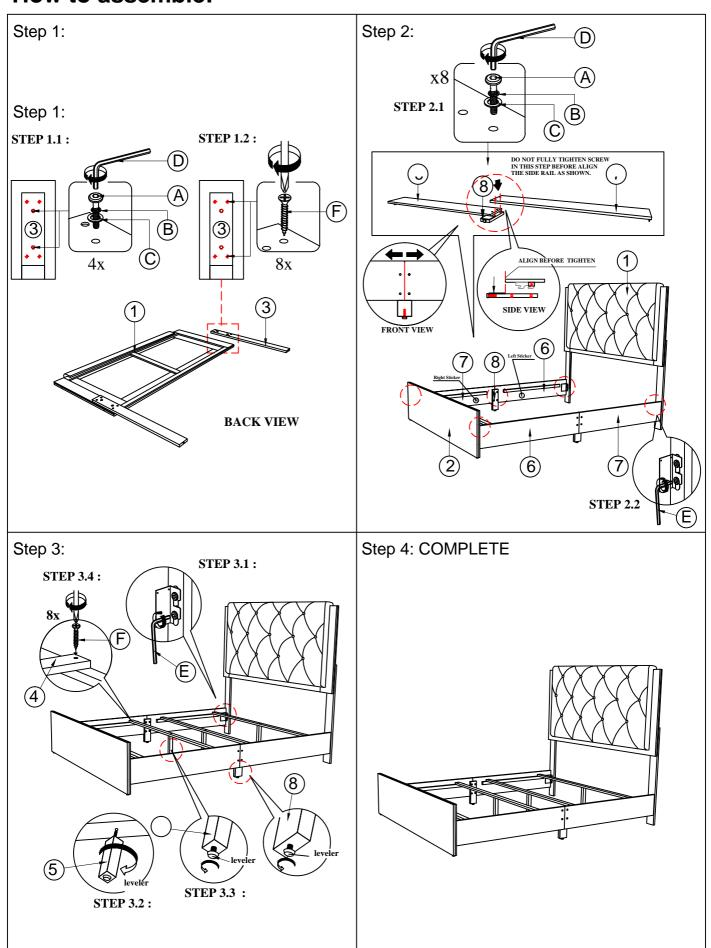
#### Attention:

<sup>\*\*\*</sup> Some number parts listed in the instruction sheet may not be in parts bags as they already be assembled.

Carefully check parts and packing materials prior to ordering replacements.

PAGE 1/2





# ASSEMBLY INSTRUCTION FOR ACME FURNITURE MODEL # 27670Q-HF /27671Q-R/27672Q-DRW

Thank you for purchasing the quality product.Be sure to check all packing material carefully for small parts which may have come loose inside the carton during shipment.Separate,indentify and count all parts and metal hardware. Compare with all parts list to be sure all parts are present.If any part(s) are missing or damaged, please contact your local furniture dealer. For efficient and speedy service, please indicate the model number and code letter of parts(s) needed.

\*\*\*Do not fully tighten screws until fully assembled\*\*\*

COMPONENT PARTS				
DESCRIPTION	PART NAME		Q'TY (PCS)	
1)HEADE	BOARD		1	
2	FOOTBOARD		1	
3	HEADBOARD LEG		2	
4	SIDE RAIL		2	
5	BED SLAT A		3	
6	BED SLAT B		2	
7	CONCEALED PANEL		5	
8	DRAWER SUPPORT RA	IL /	1	
9	SUPPORT LEG 1		5	
10	SUPPORT LEG 2		1	
11)	FOOTBOARD DRAWER		2	

# HARDWARE REQUIRED(BOX OF HEADBOARD)

BOLT 1/4" x 1 3/8" - 4 PCS

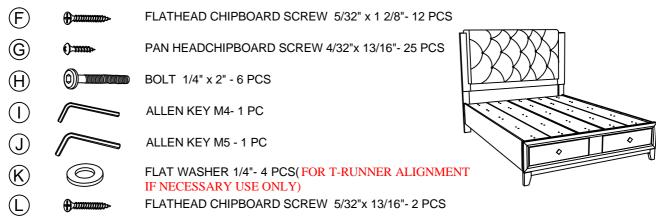
SPRING WASHER 1/4"- 4 PCS

C FLAT WASHER 1/4"- 4 PCS

ALLEN KEY M4 - 1 PC

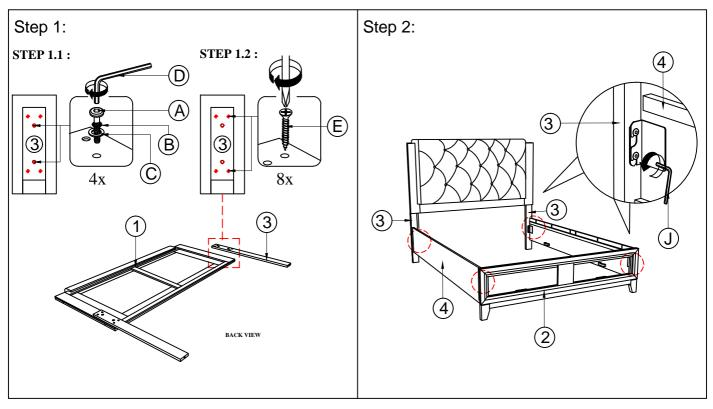
FLATHEAD CHIPBOARD SCREW 5/32" x 1 2/8"- 8 PCS

## HARDWARE REQUIRED(BOX OF SIDE RAIL)



#### Attention:

## How to assemble:



<sup>\*\*\*</sup> Some number parts listed in the instruction sheet may not be in parts bags as they already be assembled. Carefully check parts and packing materials prior to ordering replacements.

### How to assemble:

