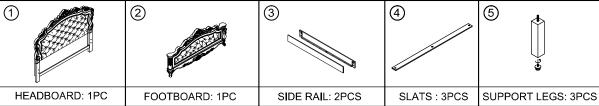
# ASSEMBLY INSTRUCTION ITEM#: 27440Q-HB/ 27441Q-FB/ 27442EK/Q-R DESCRIPTION: QUEEN BED

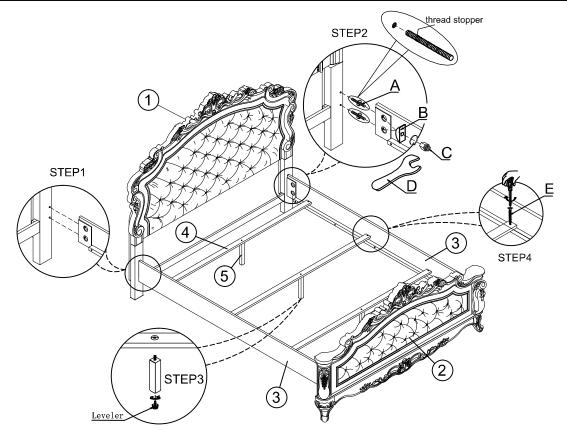
Thank you for purchasing this quality product. Be sure to check all packing materials carefully for small parts, which may have come loose inside the carton during shipment. Identify and count all parts



HARDWARE LIST			
NO.	Drawing	Description	Q'ty
Α	(11111111111111111111111111111111111111	Threaded Bolt (Ø5/16"X3-1/2")	8pcs
В	<u> </u>	Flat washer (Ø28x14.5x7.5)	8pcs
С	<b>©</b>	Hex Nut (Ø5/16")	8pcs
D	Y	Ø5/16" Wrench(12mm)	1pc
E	(mmm>	Wood screw Ø8x1-1/4"	8pcs

#### **PARTS LIST:**





## **CLEANING INSTRUCTION**

Clean the Queen Bed surface with a furniture polish and a soft cloth.

Made in Vietnam

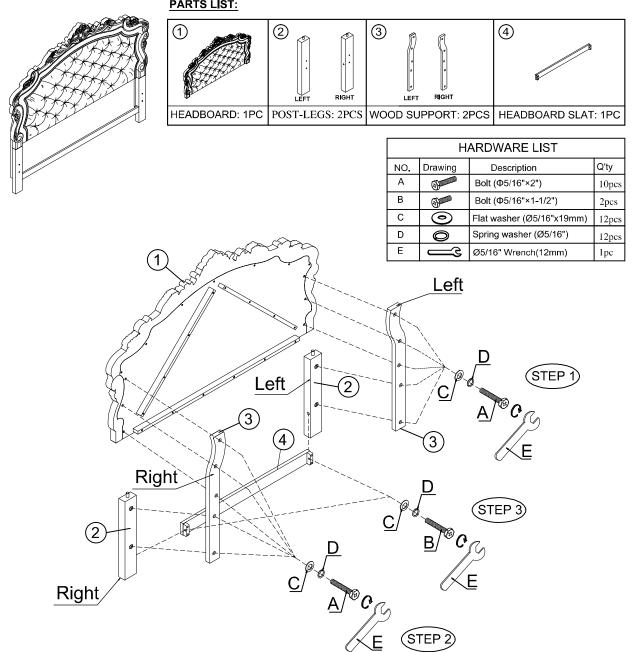
## **ASSEMBLY INSTRUCTION**

ITEM#: 27440Q-HB

**DESCRIPTION: QUEEN UPH HEADBOARD** 

Thank you for purchasing this quality product. Be sure to check all packing materials carefully for small parts, which may have come loose inside the carton during shipment. Identify and count all parts and compare with the parts list below.

## PARTS LIST:



## **CLEANING INSTRUCTION**

Clean the Queen Uph Headboard surface with a furniture polish and a soft cloth.

Made in Vietnam