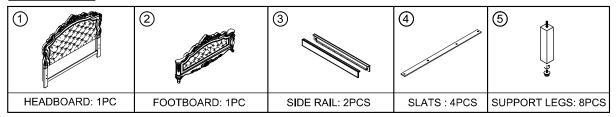
# ASSEMBLY INSTRUCTION ITEM#: 27437CK/EK-HB/ 27438CK/EK-FB/ 27434CK-R DESCRIPTION: CAL.KING BED

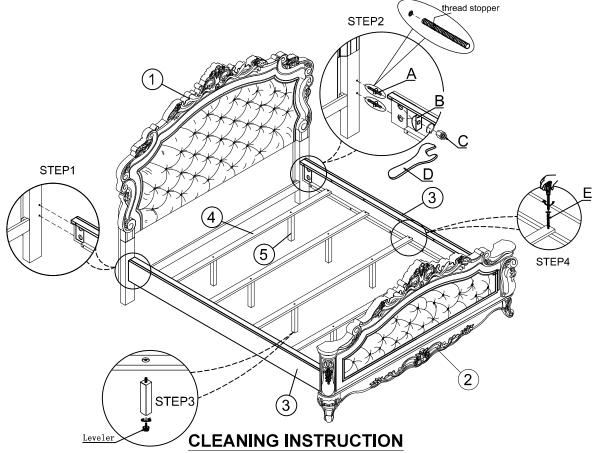
Thank you for purchasing this quality product. Be sure to check all packing materials carefully for small parts, which may have come loose inside the carton during shipment. Identify and count all parts



	HARDWARE LIST				
NO.	Drawing	Description	Q'ty		
Α	(2010)1010101010100000	Threaded Bolt (Ø5/16"X3-1/2")	8pcs		
В	<u>@</u>	Flat washer (Ø28x14.5x7.5)	8pcs		
С	<b>©</b>	Hex Nut (Ø5/16")	8pcs		
D		Ø5/16" Wrench(12mm)	1рс		
E	(xmmv	Wood screw Ø8x1-1/4"	8pcs		

#### **PARTS LIST:**





Clean the Cal.king Bed surface with a furniture polish and a soft cloth.

Made in Vietnam

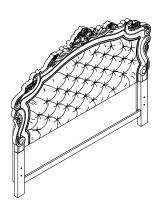
## **ASSEMBLY INSTRUCTION**

ITEM#: 27437CK/EK-HB

DESCRIPTION: KING UPH HEADBOARD

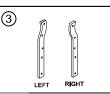
Thank you for purchasing this quality product. Be sure to check all packing materials carefully for small parts, which may have come loose inside the carton during shipment. Identify and count all parts and compare with the parts list below.

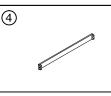
### PARTS LIST:





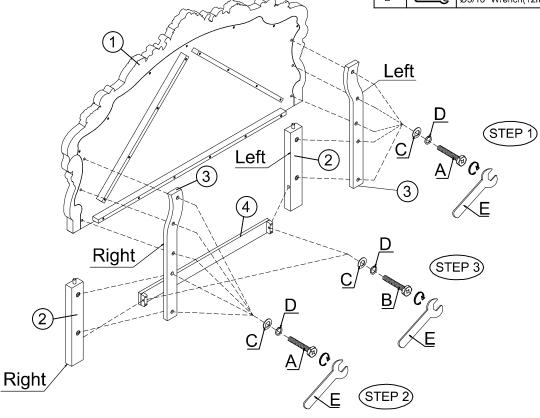






HEADBOARD: 1PC | POST-LEGS: 2PCS | WOOD SUPPORT: 2PCS | HEADBOARD SLAT: 1PC

	HARDWARE LIST				
NO.	Drawing	Description	Q'ty		
Α	<b>3</b>	Bolt (Φ5/16"×2")	10pcs		
В	(A)	Bolt (Φ5/16"×1-1/2")	2pcs		
С	0	Flat washer (Ø5/16"x19mm)	12pcs		
D	0	Spring washer (Ø5/16")	12pcs		
Е	Ø	Ø5/16" Wrench(12mm)	1pc		



## **CLEANING INSTRUCTION**

Clean the King Uph Headboard surface with a furniture polish and a soft cloth.

Made in Vietnam